### **Faculty Class Roster**

### **Overview**

This guide shows how to view class rosters and permission numbers in MySJSU (PeopleSoft HSJPRD).

### The MySJSU homepage displays.

- Go to MySJSU (http://my.sjsu.edu/).
- 2. Click the **MySJSU Sign In** button.



### The Login page displays.

- 3. Enter your **SJSU ID** and **Password**.
- 4. Click the **Sign In** button.

Note: If you have difficulty logging in, contact the CMS Help Desk by email (cmshelp@sjsu.edu) with your full name and SJSU ID.





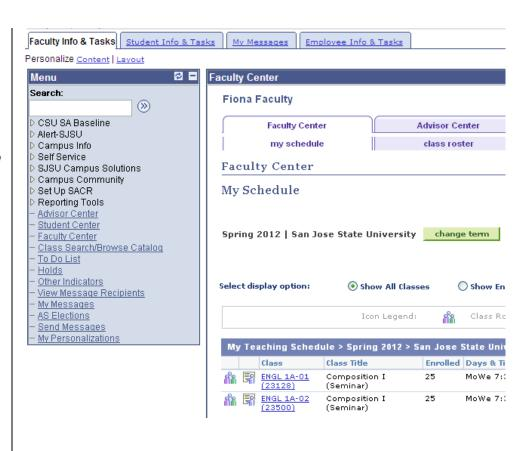
# The Main Menu and the Faculty Center page displays.

Note: If the Faculty Center does not display, click the Faculty Center link in the main menu.

- 5. If the term is correct, proceed to step 9.
- 6. If term is incorrect, click Change Term.

### The Select Term page displays.

- 7. Click the button for the correct **Term**.
- 8. Click Continue.

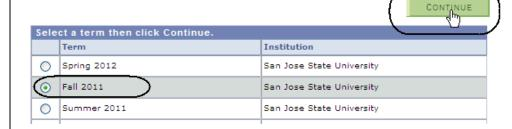


### My Schedule

Spring 2012 | San Jose State University



#### **Select Term**



### The classes display for the term selected.

9. Click the **Class Roster** icon for the selected class.

# The Class Roster page displays.

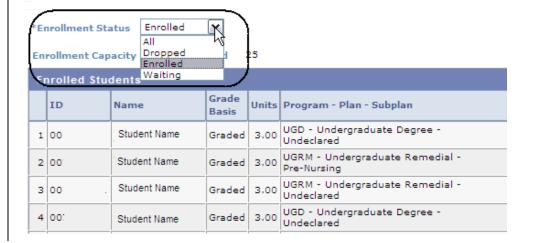
Note: Use the Enrollment Status dropdown menu to select Dropped or Waiting to view students who have dropped the class or who are on the wait list for the section.



#### Class Roster

Spring 2012 | Regular Academic Session | San Jose State University | Undergraduate





 Click the **Download** icon to download the class roster.



# The Class Roster Download page displays.

11. View information about the students enrolled in the course and the class permission numbers.

	А	В	С	D	Е
1	ID	Name	<b>Grade Basis</b>	Units	Program - Plan - Subplan
2	00	Student Name	Graded	3	UGD - Undergraduate Degree - Undeclared
					UGRM - Undergraduate Remedial - Pre-
3	00	Student Name	Graded	3	Nursing
					UGRM - Undergraduate Remedial -
4	00	Student Name	Graded	3	Undeclared
5	00	Student Name	Graded	3	UGD - Undergraduate Degree - Undeclared

### Field Description List: Class Roster Download Page (above)

Field Name	Description		
ID	Displays the student's SJSU ID (found on the back of their Tower Card).		
Name	Displays the student's last and first name.		
Grade	Displays the grading basis assigned to the course.		
Units	Displays the units student will receive for completion of the course.		
Program and Plan	Displays the student's academic program and major. The student's program indicates whether they are matriculated, if the degree program is state or self-supported or if the student is taking classes on or off-campus.		
Level	Displays the student's grade level.  Note: Level of 50 or EX are Post Baccalaureate (2nd Bacc). Level of GR or EX are graduate/credential.		

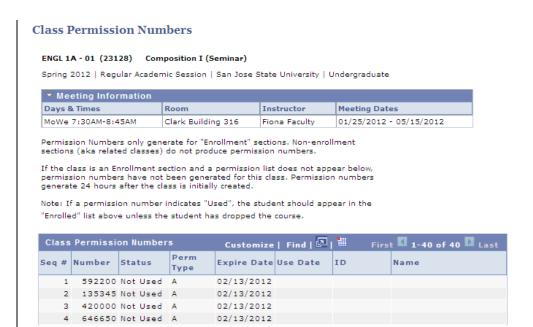
# The Class Roster page displays.

12. Click Class Permissions.



### The Class Permission Numbers page displays.

13. Scroll to the bottom of the page to view the Class Permission Numbers.



#### Field Description List: Class Permission Numbers Page (above)

Field Name	Description
Seq#	Displays a system-generated sequence number for each class permission number, based on the order it was created.
Number	Displays a five- or six-digit random, system-generated permission number.
Status	Displays one of two statuses, Used or Unused.
Perm Type	Displays value of A, indicating that the student can add the course. Once a permission number is used, it will display the SJSU ID of the student who used it.
Expire Date	Displays the date the permission number will expire (defaults from the Default Date above).
Use Date	Displays the date the permission number was used.
ID	Displays the SJSU ID of the student who used the permission number.
Name	Displays the name of the student who used the permission number.