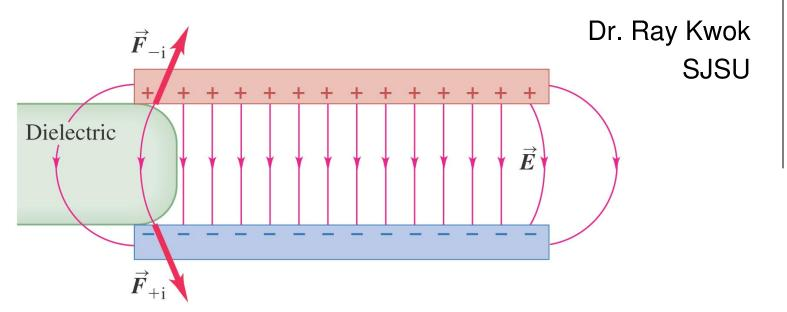
# Chapter 24

#### Capacitance & Dielectrics



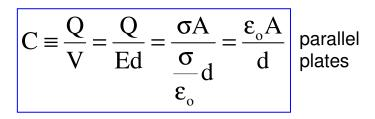


## **Goals for Chapter 24**

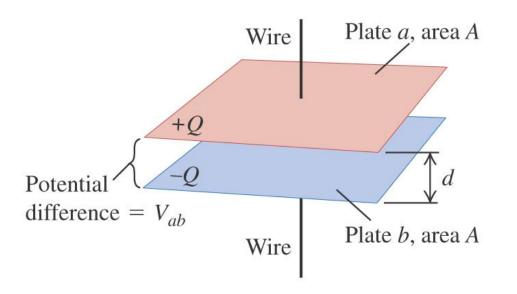
- To consider capacitors and capacitance
- To study the use of capacitors in series and capacitors in parallel
- To determine the energy in a capacitor
- To examine dielectrics and see how different dielectrics lead to differences in capacitance

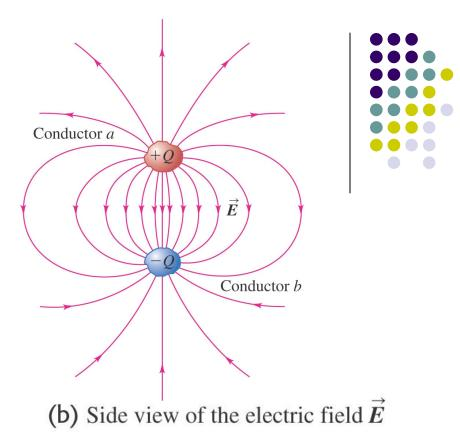


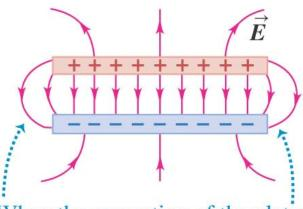
# Keep charges apart and you get capacitance



(a) Arrangement of the capacitor plates








When the separation of the plates is small compared to their size, the fringing of the field is slight.

# The unit of capacitance, the farad, is very large

- Commercial capacitors for home electronics are often cylindrical, from the size of a grain of rice to that of a large cigar.
- Capacitors like those mentioned above and pictured at right are microfarad capacitors.

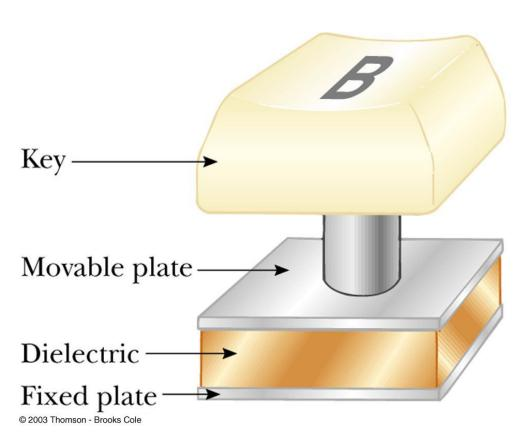
$$C \equiv \frac{Q}{V} = \frac{\varepsilon_o A}{d}$$

 $\epsilon_{o}$  is a very small number.



# Applications of Capacitors – e.g. Computers

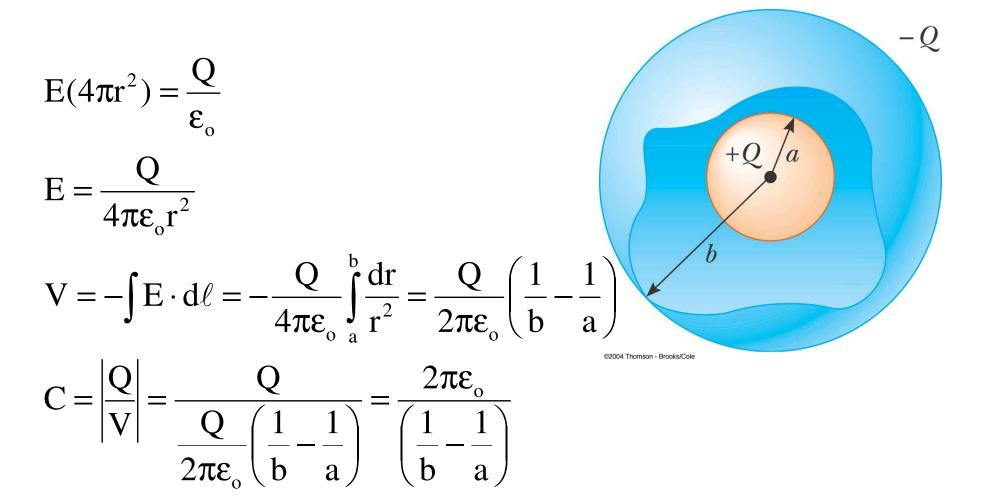
- Computers use capacitors in many ways
  - Some keyboards use capacitors at the bases of the keys
  - When the key is pressed, the capacitor spacing decreases and the capacitance increases
  - The key is recognized by the change in capacitance





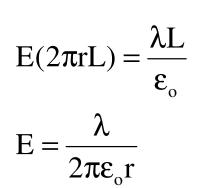
# Capacitance of a Spherical Capacitor





# Capacitance of a Cylindrical Capacitor $+\lambda$

 $r_h$ 



$$V = -\int E \cdot d\ell = -\frac{\lambda}{2\pi\varepsilon_o} \int_a^b \frac{dr}{r} = -\frac{\lambda}{2\pi\varepsilon_o} \ln\left(\frac{b}{a}\right)$$

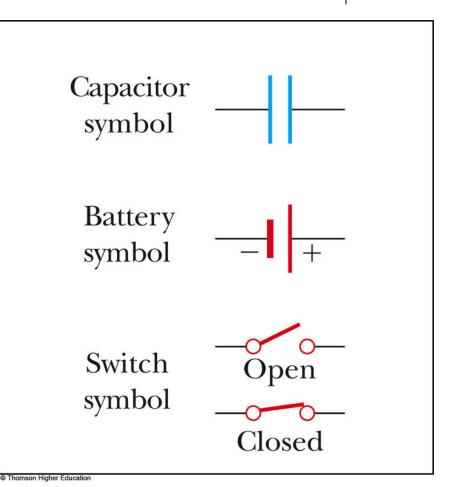
$$C = \left| \frac{Q}{V} \right| = \frac{\lambda L}{\frac{\lambda}{2\pi\epsilon_{o}} \ln\left(\frac{b}{a}\right)} = \frac{2\pi\epsilon_{o}L}{\ln\left(\frac{b}{a}\right)}$$

$$C' \equiv \frac{C}{L} = \frac{2\pi\varepsilon_{o}}{\ln\left(\frac{b}{a}\right)}$$

# **Circuit Symbols**



- A circuit diagram is a simplified representation of an actual circuit
- Circuit symbols are used to represent the various elements
- Lines are used to represent wires
- The battery's positive terminal is indicated by the longer line

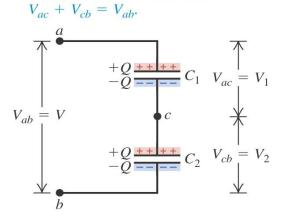


# Capacitors may be connected one or many at a time

(a) Two capacitors in series

#### **Capacitors in series:**

- The capacitors have the same charge Q.
- Their potential differences add:



(b) The equivalent single capacitor

In series,  
same Q.  
$$V = V_1 + V_2 + ...$$

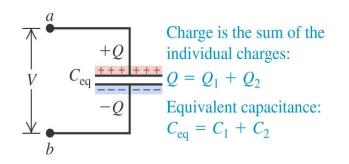
(a) Two capacitors in parallel

#### **Capacitors in parallel:**

- The capacitors have the same potential V.
- The charge on each capacitor depends on its capacitance:  $Q_1 = C_1 V$ ,  $Q_2 = C_2 V$ .

 $V_{ab} = V C_1 \xrightarrow{++++} Q_1 C_2 \xrightarrow{+++} Q_2$ 

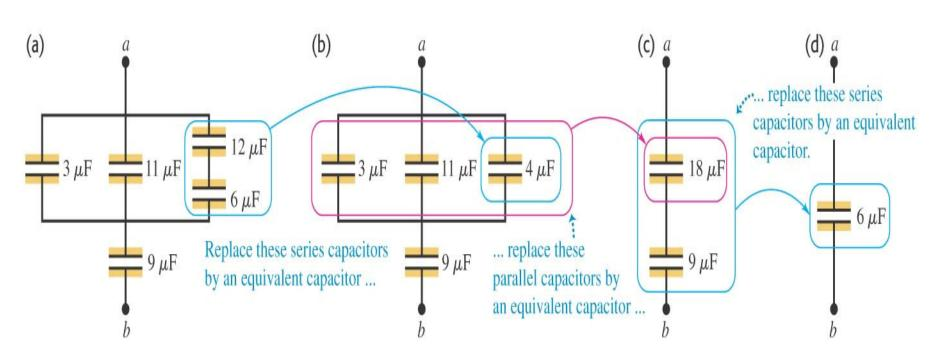
(b) The equivalent single capacitor



In parallel, same V.  $Q = Q_1 + Q_2 + ...$ 



# **Calculations regarding capacitance**



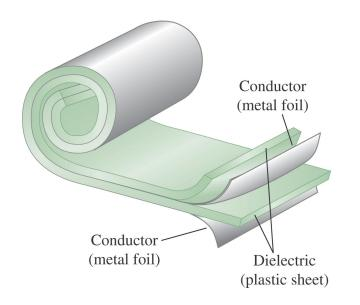
One step at a time !

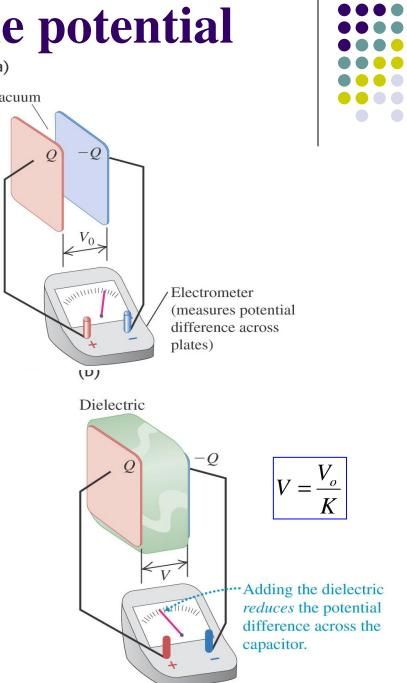
More examples...

Capacitance & Dielectrics - Dr. Ray Kwok

### Dielectrics change the potential difference

• The potential between to parallel plates of a capacitor changes when the material between the plates changes. It does not matter if the plates are rolled into a tube as they are in Figure 24.13 or if they are flat as shown in Figure 24.14.





### **Table 24.1—Dielectric constants**

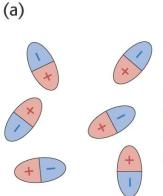
#### Table 24.1 Values of Dielectric Constant K at 20°C

Material	K	Material	K	
Vacuum 1		Polyvinyl chloride	3.18	
Air (1 atm)	1.00059	Plexiglas	3.40	
Air (100 atm)	1.0548	Glass	5-10	
Teflon	2.1	Neoprene	6.70	
Polyethylene	2.25	Germanium	16	
Benzene	2.28	Glycerin	42.5	
Mica	3–6	Water	80.4	
Mylar	3.1	Strontium titanate	310	

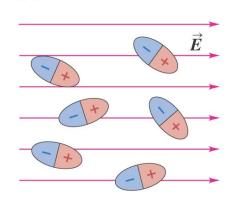


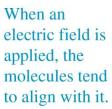
### **Molecular models**

• Figure 24.18 (at right) and Figure 24.19 (below) show the effect of an applied field on individual molecules.




In the absence of an electric field, polar molecules orient randomly.

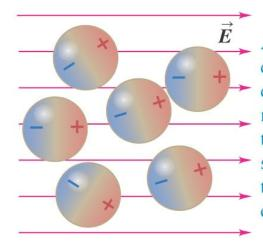




(a)



In the absence of an electric field, nonpolar molecules are not electric dipoles. (b)

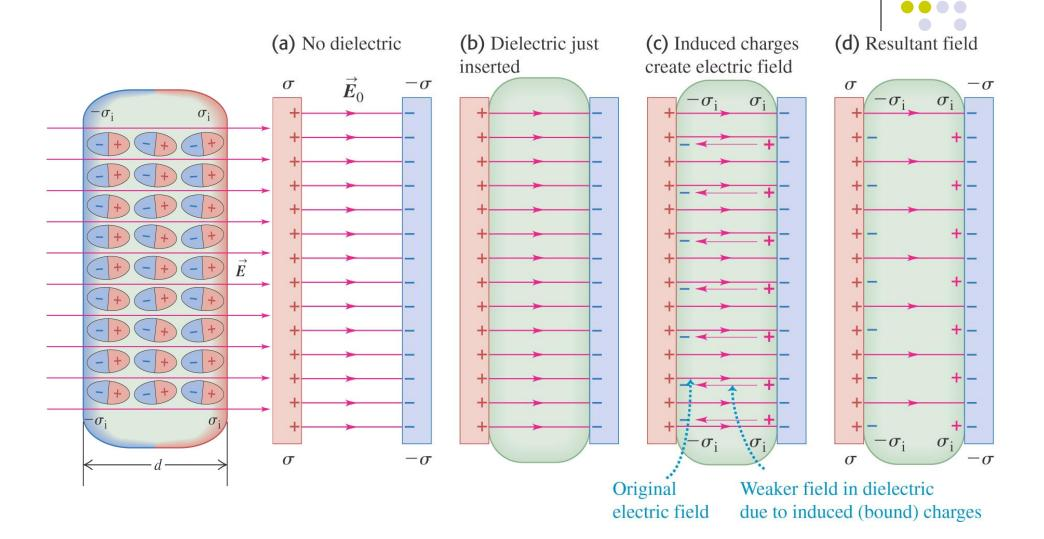


(b)

An electric field causes the molecules' positive and negative charges to separate slightly, making the molecule effectively polar.



### **Polarization and electric field lines**



# **Energy Stored in a Capacitor**



- Assume the capacitor is being charged and, at some point, has a charge q on it
- The work needed to transfer a charge from one plate to the other is

$$dW = \Delta V dq = \frac{q}{C} dq$$

• The total work required is

$$W = \int_0^Q \frac{q}{C} dq = \frac{Q^2}{2C}$$

## Energy, cont



• The work done in charging the capacitor appears as electric potential energy *U*:

$$U = \frac{Q^2}{2C} = \frac{1}{2}Q\Delta V = \frac{1}{2}C(\Delta V)^2 = \frac{1}{2}CV^2$$

- This applies to a capacitor of any geometry
- The energy stored increases as the charge increases and as the potential difference increases
- In practice, there is a maximum voltage before discharge occurs between the plates

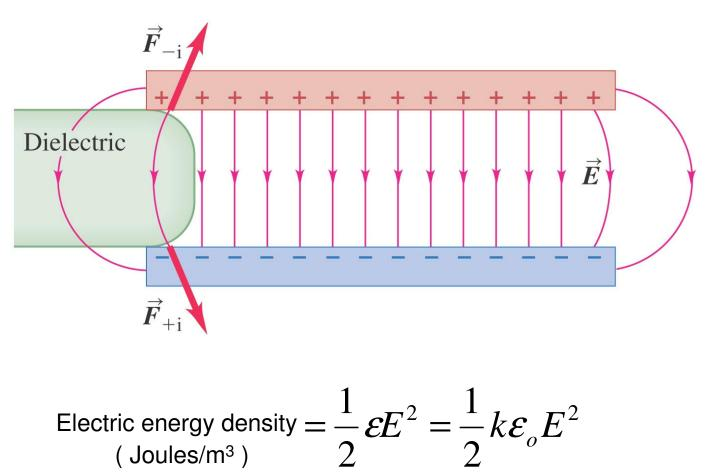
# Energy, final



- The energy can be considered to be stored in the electric field
- For a parallel-plate capacitor, the energy can be expressed in terms of the field as  $U = \frac{1}{2}$   $(\epsilon_0 Ad)E^2$
- It can also be expressed in terms of the energy density (energy per unit volume)

 $U_E = \frac{1}{2} \mathcal{E}_0 E^2$ 


# Examples to consider, capacitors with and without dielectrics





### **Dielectric breakdown**

• A very strong electrical field can exceed the strength of the dielectric to contain it. Table 24.2 at the bottom of the page lists some limits.



#### Table 24.2 Dielectric Constant and Dielectric Strength of Some Insulating Materials

Material	Constant, K	$E_{\rm m}({\rm V/m})$	
Polycarbonate	2.8	$3 \times 10^{7}$	
Polyester	3.3	$6 \times 10^{7}$	
Polypropylene	2.2	$7 \times 10^{7}$	
Polystyrene	2.6	$2 \times 10^{7}$	
Pyrex glass	4.7	$1 \times 10^{7}$	



#### Capacitance TABLE 26.1

Approximate Dielectric Constants and Dielectric Strengths of Various Materials at Room Temperature

Material	Dielectric Constant <i>ĸ</i>	$\begin{array}{c} {\rm Dielectric} \ Strength^a\\ (10^6 \ V/m) \end{array}$	
Air (dry)	$1.000\ 59$	3	
Bakelite	4.9	24	
Fused quartz	3.78	8	
Mylar	3.2	7	
Neoprene rubber	6.7	12	
Nylon	3.4	14	
Paper	3.7	16	
Paraffin-impregnated paper	3.5	11	
Polystyrene	2.56	24	
Polyvinyl chloride	3.4	40	
Porcelain	6	12	
Pyrex glass	5.6	14	
Silicone oil	2.5	15	
Strontium titanate	233	8	
Teflon	2.1	60	
Vacuum	$1.000\ 00$	—	
Water	80	_	



<sup>a</sup> The dielectric strength equals the maximum electric field that can exist in a dielectric without electrical breakdown. These values depend strongly on the presence of impurities and flaws in the materials.

